PALLET TRUCKS







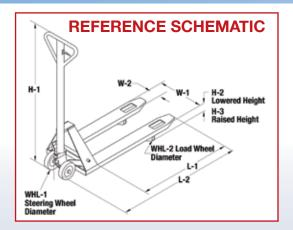
DELUXE PALLET TRUCKS

Deluxe Adjustable Fork Model

- 5 year pump warranty.
- US Patent No. 6,808,357.
- 7" moldon polyurethane steering wheel.
- 3" moldon polyurethane load wheels.
- 7.75" raised height.
- 3" lowered height.
- 6" wide 8 gauge reinforced forks.
- 200° steering radius.



Adjustable Width - 16" - 20" 272746



Deluxe Foot Pump Model

- 5 year pump warranty.
- All the same features and dimensions as Standard Deluxe Model 272748.
- 6" wide 8 gauge reinforced forks.
- Foot pedal gives you the option of using the foot pedal to raise the forks when space constraints make it difficult to use the standard handle to raise the load.
- 200° steering radius.



Deluxe Lowboy Models

- 5 year pump warranty.
- 2.125" lowered height.
- 6" moldon polyurethane steering wheel.
- 2" steel load wheels.
- 6.25" raised height.
- 6" wide 8 gauge reinforced forks.
- 200° steering radius.



Part #	272747	272746	272744	272766	272760	272761	272762	272765	272136	272142	272148	
Model	ADJ. FORK	ADJ. FORK	ADJ. FORK	FOOT PUMP	LOWBOY	LOWBOY	LOWBOY	LOWBOY	STANDARD	STANDARD	STANDARD	
Capacity	5,500 lbs	5,500 lbs	5,500 lbs	5,500 lbs	5,500 lbs	5,500 lbs	5,500 lbs	5,500 lbs	5,500 lbs	5,500 lbs	5,500 lbs	
W-1 x L-1	16"- 20" x 36"	16"- 20" x 48"	21" - 27" x 48"	27" x 48"	21" x 36"	21" x 42"	21" x 48"	27" x 48"	21" x 36"	21" x 42"	21" x 48"	
W-2	6"	6"	6"	6"	6"	6"	6"	6"	6"	6"	6"	
L-2	51"	61"	61"	63"	51"	57"	63"	63"	51"	57"	63"	
WHL-1 / WHL-2	7" / 3"	7" / 3"	7" / 3"	8" / 3"	6" / 2"	6" / 2"	6" / 2"	6" / 2"	8" / 3"	8" / 3"	8" / 3"	
H-1/H-2/H-3	47" / 3" / 7.75"	47" / 3" / 7.75"	47" / 3" / 7.75"	48" / 3" / 8"	46.5" / 2.125" / 6.25"	46.5"/2.125"/6.25"	46.5" / 2.125" / 6.25"	46.5" / 2.125" / 6.25"	48"/3"/8"	48"/3"/8"	48"/3"/8"	
Weight	147.5 lbs	157 lbs	180 lbs	170 lbs	134 lbs	143 lbs	148 lbs	157 lbs	143 lbs	152 lbs	157 lbs	



DELUXE MODEL FEATURES

- Pump overload bypass.
- Rubber coated handle.
- Adjustable fork tie rods.
- Exit rollers
- 200° steering.
- Tapered fork tips.
- 8 gauge 6" wide reinforced forks.

Standard Deluxe Models

- 5 year pump warranty.
- 8" moldon polyurethane steering wheel.
- 3" moldon polyurethane load wheels.
- 8" raised height.
- 3" lowered height.
- 6" wide 8 gauge reinforced forks.
- 200° steering radius.



Deluxe Quick Lift Model

- 5 year pump warranty.
- US Patent No. 9,102,346.
- Fastest/quickest lift on the market.
- Just step on the pedal. No Pumping. Lifts to 4.5".
- All the same features and dimensions as Standard Deluxe models.
- Normal pump operation when load exceeds 300 lbs.
- 6" wide 8 gauge reinforced forks.



CPI PALLET TRUCKS

CPI Pallet Truck

- **2** year pump warranty.
- 4 mm thick forks.
- Adjustable fork connecting rods.
- Overload bypass.
- Rubber coated handle.
- 7" moldon polyurethane steering wheels.
- 3" moldon polyurethane load wheels.
- Entry and Exit Rollers.
- 6.25" wide forks.
- 210° steering radius.





CPI Narrow Pallet Truck

- 2 year pump warranty.
- 4 mm thick forks.
- 18" overall width.
- Adjustable fork connecting rods.
- Overload bypass.
- Rubber coated handle.
- 7" moldon polyurethane steering wheels.
- 3" moldon polyurethane load wheels.
- Entry and Exit Rollers.
- 6.25" wide forks.
- 210° steering radius.

2	72736	272742	272748	272861	272655	272656	272657	272658	272659	272660	272854
STA	NDARD	STANDARD	STANDARD	QUICK LIFT	СРІ	СРІ	CPI	СРІ	СРІ	СРІ	CPI NARROW
5,	500 lbs	5,500 lbs	5,500 lb	5,500 lbs /300 lb Q.L	5,500 lbs						
27	7" x 36"	27" x 42"	27" x 48"	27" x 48"	21" x 36"	21" x 42"	21" x 48"	27" x 36"	27" x 42"	27" x 48"	18" x 48"
	6"	6"	6"	6"	6.25"	6.25"	6.25"	6.25"	6.25"	6.25"	6.25"
	51"	57"	63"	63"	51"	57"	63"	51"	57"	63"	63"
8	8" / 3"	8" / 3"	8" / 3"	7" / 3"	7" / 3"	7" / 3"	7" / 3"	7" / 3"	7" / 3"	7" / 3"	7" / 3"
48	3"/3"/8"	48"/3"/8"	48"/3"/8"	48"/3"/8"	48.25" /2.9" / 7.25"	48.25" /2.9" / 7.25"	48.25" /2.9" / 7.25"	48.25" /2.9" / 7.25"	48.25" /2.9" / 7.25"	48.25" /2.9" / 7.25"	48.25" /2.9" / 7.25"
1	51 lbs	161 lbs	166 lbs	166 lbs	153 lbs	161.5 lbs	169.5 lbs	162 lbs	171 lbs	180 lbs	171 lbs

CPII PALLET TRUCKS



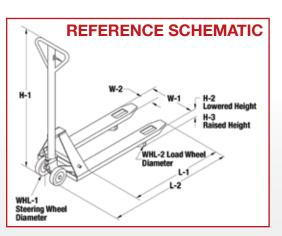
CPII Pallet Truck

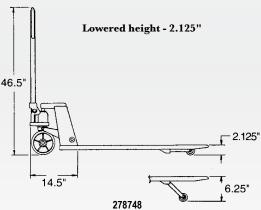
- 3 year pump warranty.
- 2 Models polyurethane or nylon wheels.
- Adjustable fork connecting rods.
- Entry/exit rollers.
- Overload bypass.
- Reinforced forks 11 Gauge.
- Rubber coated handle.
- Raised height: 8". Lowered height: 3".
- 7" wide forks.
- 8" moldon polyurethane or 8" nylon steering wheels.
- 3" moldon polyurethane or nylon load wheels.
- 180° steering radius.

CPIIHD Pallet Truck

- 3 year pump warranty.
- 6,600 lb capacity.
- Adjustable fork connecting rods.
- Entry/exit rollers.
- Overload bypass.
- Reinforced forks 4 mm thick.
- Rubber coated handle.
- 7" wide forks.
- 8" moldon polyurethane steering wheels.
- 3" moldon polyurethane load wheels.
- 180° steering radius.







CPII Lowboy Pallet Truck

- 3 year pump warranty.
- Many features are the same as CPII.
- Lowered height of 2.125".
- 7" wide forks 4 mm thick.
- 7" moldon polyurethane steering wheels.
- ■2" steel load wheels.
- 180° steering radius.

	Polyurethane Wheels		Nylon Wheels							
Part #	272777	272778	272775	272776	272670	278136	278142	278148	278748	
Model	CPII	CPII	CPII	CPII	CPIIHD	CPII LOWBOY	CPII LOWBOY	CPII LOWBOY	CPII LOWBOY	
Capacity	5,500 lbs	5,500 lbs	5,500 lbs	5,500 lbs	6,600 lbs	4,400 lbs	4,400 lbs	4,400 lbs	4,400 lbs	
W-1 x L-1	21" x 48"	27" x 48"	21" x 48"	27" x 48"	27" x 48"	21" x 36"	21" x 42"	21" x 48"	27" x 48"	
W-2	7"	7"	7"	7"	7"	7"	7"	7"	7"	
L-2	63"	63"	63"	63"	63"	51"	57"	63"	63"	
WHL-1 / WHL-2	8" / 3"	8" / 3"	8" / 3"	8" / 3"	8" / 3"	7" / 2"	7" / 2"	7" / 2"	7" / 2"	
H-1/H-2/H-3	48" / 3" / 8"	48" / 3" / 8"	48" / 3" / 8"	48" / 3" / 8"	48" / 3" / 8"	46.5"/2.125"/6.25"	46.5" / 2.125" / 6.25"	46.5" / 2.125" / 6.25"	46.5" / 2.125" / 6.25"	
Weight	170lbs	176 lbs	159.5 lbs	169 lbs	220 lbs	226 lbs	235 lbs	240 lbs	249 lbs	



CP3 & SCALE PALLET TRUCKS



CP3 Pallet Truck

- ■2 year pump warranty.
- 3 mm thick forks.
- Adjustable fork connecting rods.
- Overload bypass.
- Rubber coated handle.
- 7" moldon polyurethane steering wheels.
- 3" moldon polyurethane load wheels.
- Entry and Exit Rollers.
- ■210° steering radius.

Scale Truck

- ■2 year pump warranty.
- Weighing accuracy ± 4.4 lbs., or 2.0 kg.
- LED display scale.
- Metler-Toledo Hawk scale/sensor.
- UL approved scale operates on rechargeable battery. May be plugged into AC and used while recharging.
- Replacement Battery Pack #272849.
- Self-contained battery charger.
- Three position hand control.
- 205° turning radius.
- 7" wide forks.
- 7" moldon polyurethane steering wheels.
- 3" moldon polyurethane load wheels.
- Not for legal trade.



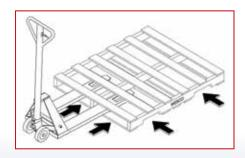


Powered Scale Truck

- 1 year warranty: DC motor drive, hydraulic pump, controllers and switches.
- 90-day parts warranty.
- Built-in battery charger.
- Two 12V-91Ah batteries.
- Requires higher fork clearance. Minimum 3.75" from floor to underside of skid.
- Pallets with bottom board require 4" clearance between top and bottom boards.
- Part #170015 Powered Scale Truck without battery.
- Weighing accuracy+/- .22 lbs, or 3.5 oz.
- 6 digit LED display.
- Display uses four "C" sized batteries.
- Not for legal trade.

	CP3 Pallet Trucks		Sca	le Trucks	Powered Scale Truck		
273453	273454	273448	272936	272938	273384		
CP3	CP3	CP3	SPT27	SPT22	PST		
5,500 lbs	5,500 lbs	5,500 lbs	5,000 lbs	5,000 lbs	2,900 lbs		
21" x 36"	21" x 48"	27" x 48"	27.5" x 47.5"	22.5" x 47.5"	26.5" x 47"		
6.25"	6.25"	6.25"	7"	7"	6.8"		
51"	63"	63"	62.5"	62.5"	64"		
7" / 3"	7" / 3"	7" / 3"	7" / 3"	7" / 3"	8" / 3"		
48.25" /2.9" / 7.25"	48.25" /2.9" / 7.25"	48.25" /2.9" / 7.25"	48.25" / 2.9" / 8"	48.25" / 2.9" / 8"	57.5" / 3.5" / 8.25"		
139 lbs	152.5 lbs	164.5 lbs	336 lbs	314 lbs	728 lbs w/battery 613 lbs w/out battery		

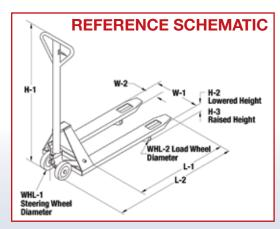
4-WAY, HAND BRAKE, ECONOMY





4-Way Pallet Truck

- 3 year pump warranty.
- Overload bypass.
- Reinforced forks 4 mm thick.
- Rubber coated handle.
- 180° steering radius.
- Can enter pallet from all 4 sides.
- Adjustable fork connecting rods.
- Steel 1.70" load wheels.
- 6" polyurethane steering wheels.



Pallet Truck With Hand Brake

- **2** year pump warranty.
- All the same features as the CPI model.
- 6" wide forks.
- 7" moldon polyurethane steeringwheels.
- 3" moldon polyurethane load wheels.
- Disc brake.
- Tandem load wheels.
- 272667

 EQUIPPED WITH HAND BRAKE



Economizer Pallet Truck

- 1 year pump warranty.
- Fingertip control: raise neutral lower.
- 3" moldon polyurethane load and 6.25" moldon polyurethane steering wheels.
- 190° steering radius.
- 6" wide 3mm thick forks.

Part #	273400	272667	272149
Model	4-WAY	HAND BRAKE	ECONOMIZER
Capacity	4,000 lbs	5,500 lbs	4,400 lbs
W-1 x L-1	33" x 48"	27" x 48"	27" x 48"
W-2	7"	6"	6"
L-2	63.5"	63"	63"
WHL-1 / WHL-2	6" / 1.70"	7" / 3"	6.25" / 3"
H-1/H-2/H-3	47" / 1.75" / 6"	48.25" /2.9" / 7.25"	48.25" /2.9" / 7.5"
Weight	241 lbs	206 lbs	136 lbs



& SPECIALTY PALLET TRUCKS

UNIQUE DESIGN TRANS-ROLLER TRUCKS MOVE FORWARD OR SIDEWAYS







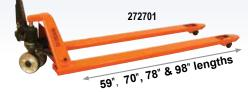
TransRoller Pallet Truck

- 3 year pump warranty.
- Lowered height 3.4". Raised height 8.5".
- Fork height in standard mode 3.4" lowered,7" raised.
- Fork height for lateral movement 7.25" lowered, 8.5" raised.
- Adjustable fork connecting rods.
- Overload bypass.
- Ergonomic rubber coated handle.
- Entry rollers.
- 7" wide forks.
- 8" moldon polyurethane steering wheels.
- 3" moldon polyurethane load wheels.
- 210° steering radius.



Long Fork Pallet Truck

- 2 year pump warranty.
- Pump, load wheels and steering wheels same as CPI model.
- Overload bypass.
- Rubber coated handle.
- 7" moldon polyurethane steering wheels.
- 3" moldon polyurethane load wheels.
- 78" and 98" forks handle 2 standard size pallets.
- 210° steering radius.
- Nylon entry rollers.



Stainless Steel Pallet Truck

- 1 year pump warranty.
- For use in food industry and areas where corrosive solutions are used.
- 6 1/4" wide forks.
- 7" nylon steering wheels.
- 3" nylon load wheels.
- 210° steering radius.
- Comfort-grip coated handles.



272855

Galvanized Steel Pallet Truck

- 1 year pump warranty.
- For use in corrosive and wet environments, laboratories, clean rooms.
- 6 1/4" wide forks.
- 7" nylon steering wheels.
- 3" nylon load wheels.
- 210° steering radius.
- Comfort-grip coated handles.

STAINLESS STEEL

STAINLESS STEEL							
272740	273585	272701	273519	273586	272152	272855	
TRANS ROLLER	LONG FORK PT59	LONG FORK PT70	LONG FORK PT78	LONG FORK PT98	SSPT	GALVANIZED STEEL GPT	
Standard - 5,000 lbs/ Lateral 2,200 lbs	4,400 lbs	4,400 lbs	4,400 lbs	3,300 lbs	5,500 lbs	5,500 lbs	
27" x 48"	27" x <mark>59"</mark>	27" x <mark>70"</mark>	27" x <mark>78</mark> "	27" x <mark>98"</mark>	27" x 48"	27" x 48"	
7"	6"	6"	6"	6"	6.25"	6.25"	
63"	75"	86"	93"	114"	62.5"	62.5"	
8" / 3"	7" / 3"	7" / 3"	7" / 3"	7" / 3"	7" / 3"	7" / 3"	
Std. mode - 48" / 3.4" / 7" Lateral mode - 48" / 3.4" / 8.5"	48" / 3" / 7"	49" / 3" / 8"	49" / 3" / 8"	48" / 3" / 7"	47.5" / 3" / 7.25"	47.5" / 3" / 7.25"	
210 lbs	220 lbs	244 lbs	256 lbs	347 lbs	164 lbs	155 lbs	

SPECIALTY PALLET TRUCKS





Ergonomic Pallet Tilter

- 1 year pump warranty.
- 5" polyurethane swivel casters and 3" polyurethane load wheels.
- Handle height: 44 1/4".
- Load center: min 7 1/2", max. 15 1/2".
- Lifting range with forks in horizontal position: 3 1/4" to 11".
- Forks tilt up to 90° for accurate load positioning.
- Lifting range with back rest in horizontal position: 29" to 37".
- 6 1/2" wide forks.

Drum Pallet Truck

- 1 year pump warranty.
- For 55-gallon steel drums.
- Lifts drum 4" off ground.
- 8" x 2" nylon steering wheels.
- 3" x 1" nylon load wheels.
- Drum ring raised height 14.5" Drum ring lowered height - 10.25"



2/2103

Pallet Lifter

- 1 year pump warranty.
- Heavy duty steel construction.
- Pallets with bottom boards must be placed on top of forks.
- 6 1/2" wide forks.
- 6" polyurethane swivel casters.
- 2" polyurethane load wheels.

Semi-Electric Pallet Truck

273250

- 1 year pump warranty.
- Manual lift, power drive.
- Lowered/raised fork height: 3" / 7.5".
- 10" polyurethane drive wheel.

273286

- 3" polyurethane load wheels.
- Speed: 1.6 2.4 mph with load.
- 2 batteries 24V 38Ah.
- 24 volt 8 amp built-in charger.
- 61" turning radius.
- Two fork widths 20.5" and 27".

Heavy Duty Semi-Electric Pallet Truck

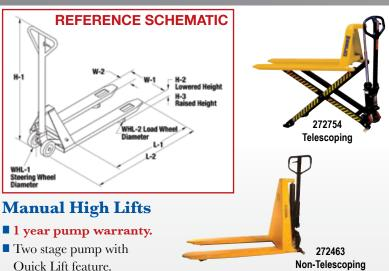
- 1 year pump warranty.
- Manual lift.
- Lowered/raised fork height: 3" / 7".
- 7.25" x 2" polyurethane drive wheel.
- 3" polyurethane load wheels.
- Speed: 2.80 mph with load.
- 2 batteries 24V 38Ah.
- 24 volt 8 amp charger.
- 62" turning radius.



Part #	272950	273250	272153	273288	273286	273289	
Model	ERPT	PTDL	PLFTR	SEPT2.2-20.5	SEPT2.2-27	SEPT3.3	
Capacity	2,200 lbs	660 lbs	1,100 lbs	2,200 lbs	2,200 lbs	3,300 lbs	
W-1 x L-1	21.5" x 31"	28.5" x 26"	27" x 44"	20.5" x 48"	27" x 48"	27" x 48	
W-2	6.5"	2.5"	6.5"	6.25"	6.25"	6.25"	
L-2	51.67"	41"	61.5"	65.75"	65.75"	69"	
WHL-1 / WHL-2	5" / 3"	8" / 3"	6" / 2"	10" / 3"	10" / 3"	7.25" / 3"	
H-1/H-2/H-3	44.25" / 3.25" / 11"	47.75" / 3" / 8"	40" / 3.5" / 35"	48.5" / 3" / 7.5"	48.5" / 3" / 7.5"	54" / 3" / 7"	
Weight	392 lbs	115 lbs	258 lbs	397 lbs	402 lbs	518 lbs	



MANUAL / ELECTRIC LIFT



- Quick Lift feature.
- Two models: Telescoping and Non-Telescoping.
- Moldon polyurethane wheels.
- 180° steering radius.
- Loop handles with inside hand control.
- Closed pallets must be placed on top of forks.
- Comfort coated handles.



Quick Lift setting allows operator to raise the height of the lift with fewer strokes. (See chart below.)

Stainless Steel Manual High Lift

- 1 year pump warranty.
- Two stage pump with Quick Lift feature.
- 304 stainless steel construction. Forks are 316 stainless steel.
- Nylon 3" load (WHL-2) and 8" nylon steering (WHL-1) wheels.
- 180° steering radius.

Standard

69

- Loop handles with inside hand control.
- Closed pallets must be placed on top of forks.



Electric High Lifts

- 1 year pump warranty.
- Two models: Telescoping and Non-Telescoping.
- 12 volt battery charger included.
- 10-12 second lift time unloaded.
- Overload bypass.
- Polyurethane wheels.
- 180° steering radius.
- Comfort coated handles.
- 6 1/2" wide forks.
- 6" moldon polyurethane steering wheels.
- 3" moldon polyurethane load wheels.





Stainless Steel Electric High Lift

- 1 year pump warranty.
- 304 stainless steel construction. Forks are 316 stainless steel.
- Nylon 3" load (WHL-2) and 8"nylon steering (WHL-1) wheels.
- 12 volt battery charger included.
- 10-12 second lift time unloaded.
- Overload bypass.
- 180° steering radius.
- 6.5" wide forks.

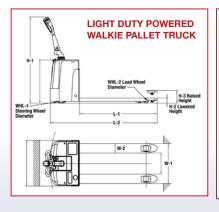


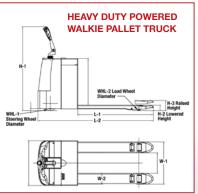
- Closed p	- Closed panets must be placed on top or lorks.											
				MANUAL						ELECTRIC		
	Stainless Steel							Stainless Steel				
Part #	272859	272755	272754	272462	272463	272975	272976	272860	272939	272937	272460	272461
Model #	SSTHL27M	TSHL21	TSHL27	NTSHL21	NTSHL27	TSHL20-33	TSHL27-33	SSTHL27E	TEHL21	TEHL27	NTEHL21	NTEHL27
Capacity	2,200 lbs	2,200 lbs	2,200 lbs	2,200 lbs	2,200 lbs	3,300 lbs	3,300 lbs	2,200 lbs	3,000 lbs	3,000 lbs	2,200 lbs	2,200 lbs
W-1 x L-1	27"x 46"	21" x 44.5"	27" x 44.5"	21" x 44.5"	27" x 44.5"	20" x 43"	27" x 43"	27"x 46"	21" x 45"	27" x 45"	21" x 45"	27" x 45"
W-2	6.5"	6.5"	6.5"	6.5"	6.5"	6.5"	6.5"	6.5"	6.5"	6.5"	6.5"	6.5"
L-2	61"	63"	63"	56"	56"	63"	63"	61"	60"	60"	60"	63"
WHL-1/WHL-2	8" / 3"	6" / 3"	6" / 3"	6" / 3"	6" / 3"	6" / 3"	6" / 3"	8" / 3"	6" / 3"	6" / 3"	6" / 3	6" / 3"
H-1/H-2/H-3	48.5" / 3.3" / 31.5"	48.5"/3.6"/31.5"	48.5"/3.3"/31.5"	48.5"/3.3"/31.5"	48.5"/3.6"/31.5"	48.5"/3.6"/31.5"	48.5" / 3.6" / 31.5"	48.5" / 3.3" / 31.5"	48.5" / 3.3" / 31"	48.5" / 3.3" / 31"	48.5" / 3.3" / 31"	48.5" / 3.3" / 31"
Telescoping	Yes	Yes	Yes	No	No	Yes	Yes	Yes	Yes	Yes	No	No
Weight	278 lbs	219 lbs	228 lbs	275 lbs	300 lbs	260 lbs	276 lbs	329 lbs	344 lbs	347 lbs	367 lbs	372 lbs
Quick Lift	28	TWO STAGE PUMP STROKES TO FULL HEIGHT (UNLOADED)										

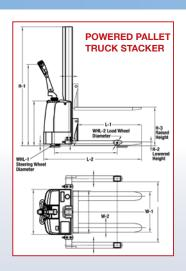
35

35

STANDARD/DELUXE POWERED









Light Duty Powered Walkie Pallet Truck

- 1 year warranty: DC motor drive, hydraulic pump, controllers and switches.
- 90 day parts warranty.
- Two 12V/79Ah batteries.
- Built-in 12V/15A charger.
- Turn radius of 59".
- Lift speed under load: 1.36"/ second.
- Lowering speed under load: 1.95"/second.

- Ergonomic handle with:
 - throttle with forward and reverse speeds
 - lift/lower controls
 - belly reverse safety button
- horn
- electromagnetic disk brake with automatic dead-man feature when handle is released.
- Key operated.
- 10" polyurethane steering and 3" polyurethane load wheels.

Heavy Duty Powered Walkie Pallet Truck

- 1 year warranty: DC motor drive, hydraulic pump, controllers and switches.
- 90 day parts warranty.
- Three 8V/195 Ah batteries.
- 273386
- Turn radius of 65.5".
- Lift speed under load: 1.36"/second.
- Lowering speed under load: 1.36"/second.
- Ergonomic handle with:
 - throttle with forward and reverse speeds
 - lift/lower controls
 - belly reverse safety button
 - horn
 - electromagnetic disk brake with automatic dead-man feature when handle is released.
- Key operated.
- 10" polyurethane steering and 3" polyurethane load wheels.

	Light Duty	Heavy	Duty	
Part # - truck + battery + charger	273385	273382	273386	
Part # - truck - no battery	170016	170013 [*]	170017 [*]	
Capacity	3,300 lbs	4,400 lbs	4,400 lbs	
W-1 x L-1	21.5" x 45"	26.5" x 45"	21.5" x 45"	
W-2	6.25"	6.8"	6.8"	
L-2	65.5"	73.75"	73.75"	
WHL-1 / WHL-2	10" / 3"	10" / 3"	10" / 3"	
H-1/H-2/H-3	57.5" / 3.2" / 7.8"	59" / 3.3" / 8"	59" / 3.3" / 8"	
Truck Weight with Battery Truck Weight without Battery	628 lbs 514 lbs	1,370 lbs 860 lbs	1,337 lbs 827 lbs	





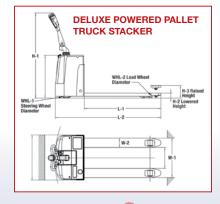
Powered Pallet Truck Stacker

- 1 year warranty: DC motor drive, hydraulic pump, controllers and switches.
- 90 day parts warranty.
- Two 12V/106Ah batteries.
- Built-in 12V/15A charger.
- Turn radius of 53.5".
- Lift speed under load: 3"/second.
- Lowering speed under load: 4"/second.
- Ergonomic handle with:
 - throttle with forward and reverse speeds
 - lift/lower controls
- belly reverse safety button
- horn
- electromagnetic disk brake with automatic dead-man feature when handle is released.
- Key operated.
- 10" polyurethane steering and 3" polyurethane load wheels.
- Adjustable forks.
- Adjustable outriggers 38" 52".

Optional guard available. Bolt on

Deluxe Power Pallet Trucks

- 1 year warranty: DC motor drive, hydraulic pump, controllers and switches.
- 90-day parts warranty.
- Trucks sold complete with battery and charger.
- Ergonomic control handle with:
- throttle forward and reverse speeds
- lift and lower controls
- horn
- belly reverse safety button





Part #	273445	273446	
Model	Light Duty	Heavy Duty	
Capacity	3,300 lbs	4,400 lbs	
W-1 x L-1	25.5" x 48"	27" x 48"	
W-2	6.25"	6.25"	
L-2	65"	72"	
WHL-1 / WHL-2	10" x 3.5" / 3" x 3.75"	9" x 3" / 3" x 3.75"	
H-1/H-2/H-3	50" / 3" / 7.67"	50" / 3" / 7.67"	
Battery	(2) 12V 80Ah	24V 210 Ah	
Steering Angle	205°	180°	
Weight	631 lbs	1,147 lbs	
	Model Capacity W-1 x L-1 W-2 L-2 WHL-1 / WHL-2 H-1 / H-3 Battery Steering Angle	Model Light Duty Capacity 3,300 lbs W-1 x L-1 25.5" x 48" W-2 6.25" L-2 65" WHL-1 / WHL-2 10" x 3.5" / 3" x 3.75" H-1/H-2/H-3 50" / 3" / 7.67" Battery (2) 12V 80Ah Steering Angle 205°	Model Light Duty Heavy Duty Capacity 3,300 lbs 4,400 lbs W-1 x L-1 25.5" x 48" 27" x 48" W-2 6.25" 6.25" L-2 65" 72" WHL-1 / WHL-2 10" x 3.5" / 3" x 3.75" 9" x 3" / 3" x 3.75" H-1/H-2/H-3 50" / 3" / 7.67" 50" / 3" / 7.67" Battery (2) 12V 80Ah 24V 210 Ah Steering Angle 205° 180°

PALLET TRUCK OPTIONS

Two Models to Help Secure Your Pallet Jack!

- Both models function well on any surface and resist slipping.
- To secure pallet jack, simply roll steering wheels up the pallet jack stop or chock incline and into holding area.



EASY AS 1-2-3-GO!



Pallet Truck Chock -High Visibility Yellow

■ Material: yellow hard rubber.



Pallet Jack Stop

■ Material: black hard rubber.

Part # 272949

Weight 3.5 lbs

OVERALL DIMENSIONS

w: 11.75" h: 2" d: 14"



3 in 1 Guard Adapter

- Fits only specific Wesco 27" W pallet trucks: long fork, with brake, CPI and CP3 models.
- Easily attaches to Wesco CPI pallet truck.
- Factory or field installed.
- #272660 CPI Pallet Truck with Mounted Guard **Part #272654** 245 lbs.
- Guard only kit, field install. **Part #272004** 54 lbs.

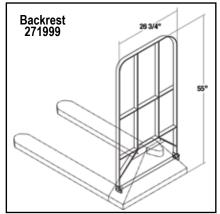


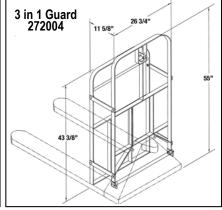
3 in 1 Guard featured as an option is three products in one compact design. You no longer need to purchase separate milk crate guards, box guards or skid adapters. Wesco's 3 in 1 guard does it all.

Cargo Backrest

- Fits only specific Wesco 27" W pallet trucks: long fork, with brake, CPI and CP3 models.
- Easy attachment, no drilling, can be field retrofitted.
- Field or factory installed.

- Backrest Only Kit **Part #271999** 27 lbs.
- Part #272296 -Assembled CPI Pallet Truck #272660 with Mounted Backrest #271999.





3 in 1 Guard and Cargo Backrest designed for use only on specific Wesco Pallet Trucks.

Use on trucks other than Wesco void any and all warranties.

WESCO Industrial Products, Inc.

Distributed by:

1250 Welsh Rd., North Wales, PA 19454 Phone: 215-699-7031 Fax: 215-699-3836 http://www.wescomfg.com http://www.lexcoeng.com For more details on this equipment or for information regarding any of the products available from WESCO Industrial Products, Inc., please contact your authorized dealer.